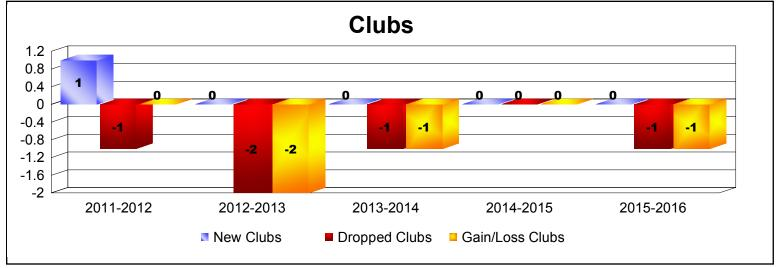
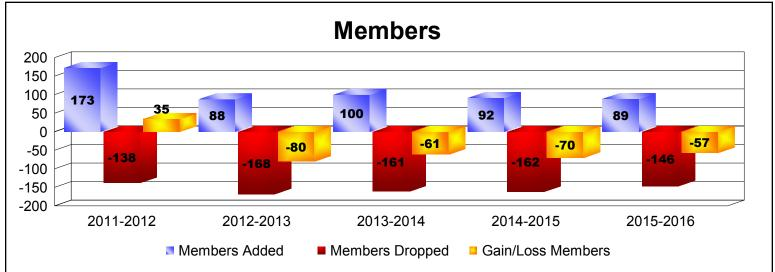
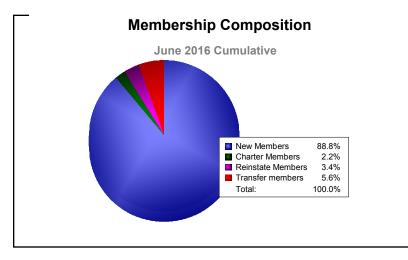
District 14 U

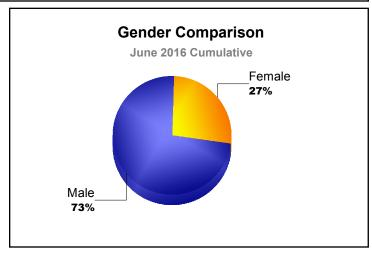
As of June 2016 Cumulative

Year	New Clubs	Dropped Clubs	Gain/ Loss Clubs	New Members	Charter Members	Reinstate Members	Transfer Members	Total Member Added	Total Members Dropped	Gain/ Loss Members
2011-2012	1	-1	0	119	34	9	11	173	-138	35
2012-2013	0	-2	-2	78	0	5	5	88	-168	-80
2013-2014	0	-1	-1	86	3	6	5	100	-161	-61
2014-2015	0	0	0	73	4	9	6	92	-162	-70
2015-2016	0	-1	-1	79	2	3	5	89	-146	-57
Average	0	-1	-1	87	9	6	6	108	-155	-47









MBR0065 Page 1 of 1 9/15/2016 10:41:23AM